


# LSA-PLUS® Series 2

Connection and Disconnection Modules and Accessories



2015 PRODUCT CATALOG | 2ND EDITION

## LSA-PLUS® Series 2

## Connection and Disconnection Modules and Accessories

A technically and commercially superior quick connection system for all state-of-the-art networks. Contacts that ensure the highest degree of reliability even under the most adverse environmental and climatic conditions. A completely reliable, gas-tight connection between the contact and conductor. That's LSA-PLUS® technology.


The LSA-PLUS System family consists of a comprehensive and diverse range of high density, standard and special modules, mounting hardware, test and patch cords, accessories and protection devices.


Voice, high-speed data transmission via ISDN, ADSL, VDSL, cable TV, Internet access, mobile networks: working in conjunction with CommScope you will be able to confidently face the issues created by vast amounts of network traffic. In addition, CommScope quality ensures total end-customer satisfaction. CommScope copper connectivity solutions are designed to deliver fast, safe and reliable transmission.



#### **FEATURES & BENEFITS**

- Based on genuine LSA-PLUS® connection technology
- Available in eight- and ten-pair configurations with parallel test access or overvoltage protection contact
- LSA-PLUS modules mount on back mount frames
- LSA PROFIL modules mount on profile rods (8-pair modules: 75mm spacing between rods; 10-pair modules: 95mm spacing between rods) or on back mount frames
- Suitable for use in all xDSL and ADSL2+ circuits
- Robust long-term environmental stability allows both indoor and outdoor installation
- Supports all LSA-PLUS Series 2 accessories
  - Overvoltage protection magazine
  - Labels
  - Test and connection cords






#### ORDERING INFORMATION


Description	Catalog Number
8-pair modules	
<b>LSA-PLUS</b> Series 2 connection module, cable end up, no color code. Printed: jumper side 18	6036 1 002-00
LSA PROFIL Series 2 connection module, no color code. Printed: jumper side 18	6036 1 004-00
10-pair modules	
LSA-PLUS Series 2 connection module	
Cable end up, no color code. Printed: jumper side 10	6089 1 002-02
Cable end up, with color code. Printed: jumper side 10	6089 1 002-01
Cable end up, no color code. Printed: jumper side 09	6089 1 002-06
LSA PROFIL Series 2 connection module	
No color code. Printed: jumper side 10	6089 1 120-02
With color code. Printed: jumper side 10	6089 1 120-01
No color code. With large jumper guides. Printed: jumper side 10	6089 1 120-19
No color code. No jumper guides. Printed: jumper side 10	6089 1 120-23



#### **FEATURES & BENEFITS**

- Eight- and ten-pair modules with disconnection points for opening the line, testing in both directions or insertion of graded protection elements
- Based on genuine LSA-PLUS® connection technology
- LSA-PLUS modules mount on back mount frames
- LSA PROFIL modules mount on profile rods (8-pair modules: 75 or 95mm spacing between rods; 10-pair modules: 95mm spacing between rods) or on back mount frames
- Suitable for use in all xDSL and ADSL2+ circuits
- Robust long-term environmental stability allows both indoor and outdoor installation
- Supports all LSA-PLUS Series 2 accessories
  - Overvoltage protection magazine
  - Labels
  - Test and connection cords





### ORDERING INFORMATION

Description	Catalog Number
-pair modules	
<b>LSA-PLUS</b> Series 2 disconnection module, no color code. Printed: jumper side 18 Quantity: 10	6036 1 102-00
LSA PROFIL Series 2 disconnection module. For profile rod installations with 75mm spacing between rods. No color code. Printed: jumper side 18	6036 1 005-00
LSA PROFIL Series 2 disconnection module. For profile rod installations with 95mm spacing between rods.	
No color code. With jumper guides. Printed: jumper side 18	6089 1 128-00
No color code. With jumper guides. Printed: jumper side 18	6089 1 128-01
No color code. With large jumper guides. Printed: jumper side 18	6089 1 128-02
No color code. With jumper guides; no dummy insert. Printed: jumper side 18	6089 1 121-47
D-pair modules	
LSA-PLUS Series 2 disconnection module	
No color code. Printed: jumper side 10	6089 1 102-02
With color code. Printed: jumper side 10	6089 1 102-01
No color code. Printed: jumper side 09	6089 1 102-06
With color code. Printed: jumper side 10	6089 1 102-09
LSA PROFIL Series 2 disconnection module	
No color code. Printed: jumper side 10	6089 1 121-02
With color code. Printed: jumper side 10	6089 1 121-01
No color code. With large jumper guides. Printed: jumper side 10	6089 1 121-17
No color code. No jumper guides. Printed: jumper side 10	6089 1 121-30

